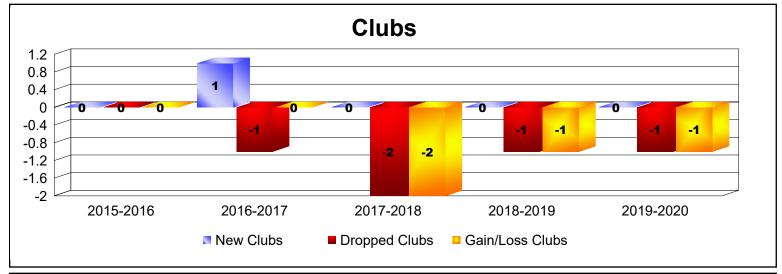
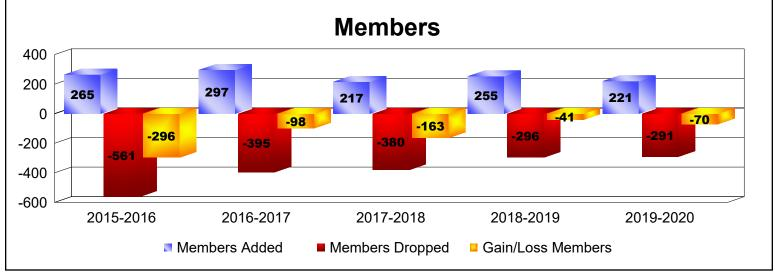
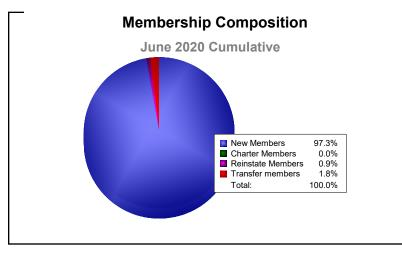
District 334 C

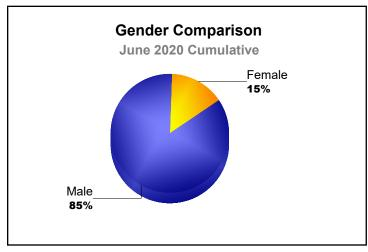
As of June 2020 Cumulative

Year	New Clubs	Dropped Clubs	Gain/ Loss Clubs	New Members	Charter Members	Reinstate Members	Transfer Members	Total Member Added	Total Members Dropped	Gain/ Loss Members
2015-2016	0	0	0	259	0	0	6	265	-561	-296
2016-2017	1	-1	0	263	23	1	10	297	-395	-98
2017-2018	0	-2	-2	193	0	7	17	217	-380	-163
2018-2019	0	-1	-1	243	0	1	11	255	-296	-41
2019-2020	0	-1	-1	215	0	2	4	221	-291	-70
Average	0	-1	-1	235	5	2	10	251	-385	-134









MBR0065 Page 1 of 1 7/7/2020 3:43:57AM